Park University - 2018 Annual Report Summary

Institution Data:

1. Report Year: 2018

2 Institution Code: 47210945

3 Institution Name: Park University

4. Street Address (Physical Location): 2700 Barstow Road C-14

5 City: Barstow

6 State: CA

7. Zip Code: 92311

8 Check all that apply to this institution: Non-profit institution

9. Number of Branch Locations: 3

10. Number of Satellite Locations: 0

11a. Is this institution current with all assessments to

- 16. Does your institution participate in veterans' financial aid education programs?: Yes
- 16a. What is the total amount of veterans' financial aid funds received by your institution in this Reporting Year?: 4743638
- 17. Does your institution participate in the Cal Grant program?: Yes
- 17a. What is the total amount of Cal Grant Funds received by your institution in this Reporting Year?: 239864
- 18. Is your institution on California`s Eligible Training Provider List (ETPL)?: No
- 19. Is your institution receiving funds from the Work Innovation and Opportunity Act (WIOA) Program?: No
- 19a. What is the total amount of WIOA funds received by your institution in this Reporting Year?: N/A
- 20. Does your Institution participate in, or o\(\tilde{S}\)er any other government or non-government financial aid programs? (i.e., WIC, vocational rehab, private grants/loans, institutional grants/loans): Yes
- 20a. You indicated "Yes" for #20, please provide the name of the financial ai il n#20

Institution's Website: tud/eavi:paæks@du

Files Uploaded: Performance Fact Sheet; Catalog

Program Data:

1. Report Year: 2018

2 Institution Code: 47210945

3 Institution Name: Park University

4. Name of Program: Business Administration

5. Degree/Program Level : Master

6 Degree/Program Title: Master of Business Administration

7. Number of Degrees or Diplomas Awarded: 11

8 Total Charges for this Program: 20460.00

9. The percentage of enrolled students in the reporting year receiving federal student loans to pay for this program: N/A

10. The percentage of graduates in the reporting year who took out federal student loans to pay for this program: N/A

11. Number of Students Who Began the Program: 13

12 Number of Students Available for Graduation: 13

13. Number of On-time Graduates: 0

14. Completion Rate: 0.00

15. 150% Completion Rate: N/A

16. Is the above data taken from the Integrated Postsecondary Education Data Syste

21b. In concurrent aggregated positions in the field of study (2 or more positions at the same time):

,

21c. Freelance/self-employed: 7

21d. By the institution or an employer owned by the institution, or an employer who shares ownership with the institution: $\,7\,$

22 Does this educational program lead to an occupation thon dsi eu 2 pt e licensi

38. If the response to #37 was "No" provide a description of the process used for Attempting to Contact Students: N/A

39. Graduates Available for Employment: 9

40. Graduates Employed in the Field: 7

41. Graduates Employed in the Field Reported receiving the following Salary or Wage: For graduates employed in the field, indicate their salaries/earnings below. If there are none in any specific range, indicate "Q":

\$0-\$5,000: 0

\$5,001 - \$10,000: 0

\$10,001 - \$15,000: 0

\$15,001 - \$20,000: 0

\$20,001 - \$25,000: 0

\$25,001 - \$30,000: 0

\$30,001 - \$35,000: 0

\$35,001 - \$40,000: 0

\$40,001 - \$45,000: 0

\$45,001 - \$50,000: 0

\$50,001 - \$55,000: 0

\$55,001 - \$60,000: 0

\$60,001 - \$65,000: 1

\$65,001 - \$70,000: 0

\$70,001 - \$75,000: 0

\$75,001 - \$80,000: 0

\$80,001 - \$85,000: 1

\$85,001 - \$90,000: 0

\$90,001 - \$95,000: 0

\$95,001 - \$100,000: 0

Over \$100,000: 2

1. Report Year: 2018

2 Institution Code: 47210945

3. Institution Name: Park University
4. Name of Program: Business Administration/Finance
5. Degree/Program Level: Bachelor
6. Degree/Program Title: Bachelor of Science
7. Number of Degrees or Diplomas Awarded: 0
8 Total Charges for this Program: 000
9. The percentage of enrolled students in the reporting year receiving federal student loans to pay for this program: $$ N/A $$
10. The percentage of graduates in the reporting year who took out federal student loans to pay for this program: $$ N/A $$
11. Number of Students Who Began the Program: 0
12 Number of Students Available for Graduation : 0
13. Number of On-time Graduates: 0
14. Completion Rate: N/A
15. 150% Completion Rate: 0
16. Is the above data taken from the Integrated Postsecondary Education Data System (IPEDS) of the United States Department of Education?: Yes
17. Graduates Available for Employment: 0
18. Graduates Employed in the Field: 0
19. Placement Rate: N/A
Graduates employed in the field:
20a. 20to 29 hours per week : 0
20b. at least 30hours per week: 0
Indicate the number of graduates employed:
21a. In a single position in the field of study: 0
21b. In concurrent aggregated positions in the field of study (2 or more positions at the same time):
21c. Freelance/self-employed: 0
21d. By the institution or an employer owned by the institution, or an employer who shares ownership with the institution: 0
22. Does this educational program lead to an occupation that requires State licensing?: No

\$0-\$5,000: 0

\$5,001 - \$10,000: 0

\$10,001 - \$15,000: 0

\$15,001 - \$20,000: 0

\$20,001 - \$25,000: 0

\$25,001 - \$30,000: 0

\$30,001 - \$35,000: 0

\$35,001 - \$40,000: 0

\$40,001 - \$45,000: 0

\$45,001 - \$50,000: 0

\$50,001 - \$55,000: 0

\$55,001 - \$60,000: 0

\$60,001 - \$65,000: 0

\$65,001 - \$70,000: 0

\$70,001 - \$75,000: 0

\$75,001 - \$80,000: 0

\$80000

9. The percentage of enrolled students in the reporting year receiving federal student loans to pay for this program: N/A

10. The percentage of graduates in the reporting year who took out federal student loans to pay for this program: N/A

11. Number of Students Who Began the Program: 0

12 Number of Students Available for Graduation: 0

13. Number of On-time Graduates: 0

14. Completion Rate: N/A

15. 150% Completion Rate: 0

16. Is the above data taken from the Integrated Postsecondary Education Data System (IPEDS) of the United States Department of Education?: VAs

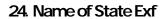
17. Graduates Available for Employment: 0

18. Graduates Employed in the Field: 0

19. Placement Rate: N/A

Galluates employed in the field btes Deidenrithd I at nts or idence spn Id

20a2020ttoo29thdarton Ratthe field



\$35,001 - \$40,000: 0

\$40,001 - \$45,000: 0

\$45,001 - \$50,000: 0

\$50,001 - \$55,000: 0

\$55,001 - \$60,000: 0

\$60,001 - \$65,000: 0

\$65,001 - \$70,000: 0

\$70,001 - \$75,000: 0

\$75,001 - \$80,000: 0

\$80,001 - \$85,000: 0

\$85,001 - \$90,000: 0

\$90,001 - \$95,000: 0

\$95,001 - \$100,000: 0

Over \$100,000: 0

1. Report Year: 2018

2 Institution Code: 47210945

3 Institution Name: Park University

4. Name of Program: Business Administration/International Business

5. Degree/Program Level: Bachelor

6 Degree/Program Title: Bachelor of Science

7. Number of Degrees or Diplomas Awarded: 0

8 Total Charges for this Program: 0.00

9. The percentage of enrolled students in the reporting year receiving federal student loans to pay for this program: N/A

10. The percentage of graduates in the reporting year who took out federal student loans to pay for this program: N/A

11. Number of Students Who Began the Program: 0

12 Number of Students Available for Graduation: 0

13. Number of On-time Graduates: 0

14. Completion Rate: N/A **15. 150% Completion Rate**: 0 16. Is the above data taken from the Integrated Postsecondary Education Data System (IPEDS) of the **United States Department of Education?**: Yes 17. Graduates Available for Employment: 0 **18. Graduates Employed in the Field**: 0 19. Placement Rate: N/A Graduates employed in the field: **20a. 20to 29 hours per week**: 0 **20b.** at least **30hours** per week: 0 Indicate the number of graduates employed: **2ateal Marshagiethes Statish in the field of study:** 0 21b. In concurrent aggregated positions in the field of study (2 or more positions at the same time): 0 **21c.** Freelance/self-employed: 0 21d. By the institution or an employer owned by the institution, or an employer who shares ownership with the institution: 0 22. Papes this educational program lead to an occupation that requires State licensing?: No 22a. Do graduates have the option or requirement for more than one type of licensing State exam?: N/A Name of Option/Requirement (1): N/A Name of Option/Requirement (2): N/A Name of Option/Requirement (3): N/A Name of Option/Requirement (4): N/A 23. Name of the State licensing entity that licenses this field: N/A 24. Name of State Exam

29a. Name of Agency: N/A

30. If the response to #29 was "No" provide a description of the process used for Attempting to

Contact Students: N/A

31. Name of the State licensing entity that licenses this field: N/A

32 Name of State Exam: N/A

33. Number of Graduates Taking State Exam: N/A

34. Number SGraduates tes ter

		_

Graduates employed

35. Number Who Failed the State Exam: 0

36. Passage Rate: N/A

37. Is this data from the State licensing agency that administered the State exam?: 0

37a. Name of Agency: N/A

38. If the response to #37 was "No" provide a description of the process used for Attempting to

Contact Students: N/A

39. Graduates Available for Employment: 0

40. Graduates Employed in the Field: 0

41. Graduates Employed in the Field Reported receiving the following Salary or Wage: For graduates employed in the field, indicate their salaries/earnings below. If there are none in any specific range, indicate "Q":

\$0-\$5,000: 0

\$5,001 - \$10,000: 0

\$10,001 - \$15,000: 0

\$15,001 - \$20,000: 0

\$20,001 - \$25,000: 0

\$25,001 - \$30,000: 0

\$30,001 - \$35,000: 0

\$35,001 - \$40,000: 0

\$40,001 - \$45,000: 0

\$45,001 - \$50,000

40. Graduates Employed in the Field:				

5. Degree/Program Level: Bachelor
6 Degree/Program Title: Bachelor of Science
7. Number of Degrees or Diplomas Awarded: 0
8 Total Charges for this Program: 000
9. The percentage of enrolled students in the reporting year receiving federal student loans to pay for this program: N/A
10. The percentage of graduates in the reporting year who took out federal student loans to pay for this program: $N\!/\!A$
11. Number of Students Who Began the Program: 0
12 Number of Students Available for Graduation: 0
13. Number of On-time Graduates: 0
14. Completion Rate: N/A
15. 150% Completion Rate: 0
16. Is the above data taken from the Integrated Postsecondary Education Data System (IPEDS) of the United States Department of Education?: Yes
17. Graduates Available for Employment: 0
18. Graduates Employed in the Field: 0
19. Placement Rate: N/A
Graduates employed in the field:
20a. 20 to 29 hours per week : 0
20b. at least 30hours per week: 0
Indicate the number of graduates employed:
21a. In a single position in the field of study: 0
21b. In concurrent aggregated positions in the field of study (2 or more positions at the same time):
21c. Freelance/self-employed: 0
21d. By the institution or an employer owned by the institution, or an employer who shares ownership with the institution : $\ 0$
22 Does this educational program lead to an occupation that requires State licensing?: No
22 a. Do graduates have the option or requirement for more than one type of licensing State exam?: N/A

Name of Option/Requirement (1): N/A

Name of Option/Requirement (2): N/A

Name of Option/Requirement (3): N/A

Name of Option/Requirement (4): N/A

23. Name of the State licensing entity s

\$15,001 - \$20,000: 0

\$20,001 - \$25,000: 0

\$25,001 - \$30,000: 0

\$30,001 - \$35,000: 0

\$35,001 - \$40,000: 0

\$40,001 - \$45,000: 0

\$45,001 - \$50,000: 0

\$50,001 - \$55,000: 0

\$55,001 - \$60,000: 0

\$60,000±0,0000^{0,1250}-10,0 gu

15. 150% Completion Rate: 0

16. Is the above data taken from the Integrated Postsecondary Education Data System (IPEDS) of the United States Department i S% i S%

30. If the response to #29 was "No" provide a description of the prococ

\$70,001 - \$75,000: 0

\$75,001 - \$80,000: 0

\$80,001 - \$85,000: 0

\$85,001 - \$90,000: 0

\$90,001 - \$95,000: 0

\$95,001 - \$100,000: 0

Over \$100,000: 0

1. Report Year: 2018

2 Institution Code: 47210945

3 Institution Name: Park University

4. Name of Program: Criminal Justice Administration/Security

5. Degree/Program Level: Bachelor

6. Degree/Program Title: Bachelor of Science

7. Number of Degrees or Diplomas Awarded: 0

8 Total Charges for this Program: 000

9. The percentage of enrolled students in the reporting year receiving federal student loans to pay for this program: N/A

10. The percentage of graduates in the reporting year who took out federal student loans to pay for this program: N/A

11. Number of Students Who Began the Program: 0

12 Number of Students Available for Graduation: 0

13. Number of On-time Graduates: 0

14. Completion Rate: N/A

15. 150% Completion Rate: 0

16. Is the above data taken from the Integrated Postsecondary Education Data System (IPEDS) of the United States Department of Education?: Yes

17. Graduates Available for Employment: 0

18. Graduates Employed in the Field: 0

19. Placement Rate: N/A

Graduates employed in the field:

36. Passage Rate: N/A

37. Is this data from the State licensing agency that administered the State exam?: 0

37a. Name of Agency: N/A

38. If the response to #37 was "No" provide a description of the process used for Attempting to

Contact Students: N/A

39. Graduates Available for Employment: 0

40. Graduates Employed in the Field: 0

41. Graduates Employed in the Field Reported receiving the following Salary or Wage: For graduates employed in the field, indicate their salaries/earnings below. If there are none in any specific range, indicate "Q":

\$0-\$5,000: 0

\$5,001 - \$10,000: 0

\$10,001 - \$15,000 n 01 - **30**

\$15,001 - \$20,000\ 0

\$20,001 - \$25,000: 0

\$25,001 - \$30,000: 0

\$30,001 - \$35,000: :

1. Report Year: 2018

2 Institution Code: 47210945

3. Institution Name: Park University

4. Name of Program: Education: Education Studies/Early Childhood Teaching Young Children

5. Degree/Program Level: Bachelor

6 Degree/Program Title: Bachelor of Science

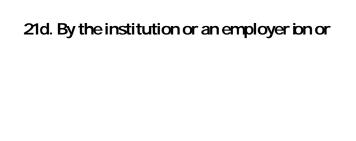
7. Number of Degrees or Diplomas Awarded: 0

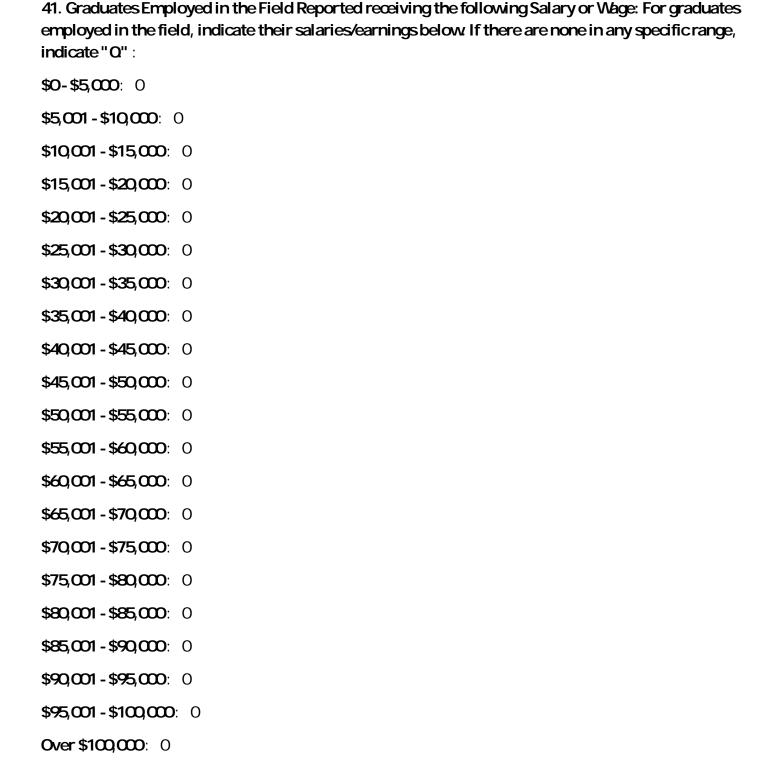
8. Total Charges for this Program: 0.00

9. The percentage of enrolled students in the reporting year receiving federal student loans to pay for

thisprogram: N/A

10ence





1. Report Year: 2018

2 Institution Code: 47210945

3 Institution Name: Park University

4. Name of Program: Geography

5. Degree/Program Level

6 Degree/Program Title: Bachelor of Science

7. Nu

Nameo

27. Number Who Faile

32 Name of State Exam: N/A
33. Number of Graduates Taking State Exam: N/A
34. Number Who Passed the State Exam: N/A
35. Number Who Failed the State Exam: 0
36. Passage Rate: N/A
37. Is this data from the State licensing agency that administered the State exam?: 0
37a. Name of Agency: N/A
38. If the response to #37 was "No" provide a description of the process used for Attempting to Contact Students: N/A
39. Graduates Available for Employment: 0
40. Graduates Employed in the Field: 0
41. Graduates Employed in the Field Reported receiving the following Salary or Wage: For graduates employed in the field, indicate their salaries/earnings below. If there are none in any specific range, indicate "Q":
\$0-\$5,000 : 0
\$5,001 - \$10,000 : 0
\$10,001 - \$15,000 : 0
\$15,001 - \$20,000 : 0
\$20,001 - \$25,000 : 0
\$25,001 - \$30,000 : 0
\$30,001 - \$35,000 : 0
\$35,001 - \$40,000 : 0
\$40,001 - \$45,000 : 0
\$45,001 - \$50,000 : 0
\$50,001 - \$55,000 : 0
\$55,001 - \$60,000 : 0
\$60,001 - \$65,000 : 0
\$65,001 - \$70,000 : 0
\$70,001 - \$75,000 : 0
\$75,001 - \$80,000 : 0
\$80,001 - \$85,000 : 0

38. If the response to #37 was "No" provide a description of the process used for Attempting to Contact Students: N/A

39. Graduates Available for Employment: 0

40. Graduates Employed in the Field: 0

41. Graduates Employed in the Field Reported receiving the following Salary or Wage: For graduates employed in the field, indicate their salaries/earnings below. If there are none in any specific range, indicate "Q":

\$0-\$5,000: 0

\$5,001 - \$10,000: 0

\$10,001 - \$15,000: 0

\$15,001 - \$20,000: 0

\$20,001 - \$25,000: 0

\$25,001 - \$30,000: 0

\$30,001 - \$35,000: 0

\$35,001 - \$40,000: 0

\$40,001 - \$45,000: 0

\$45,001 - \$50,000: 0

\$50,001 - \$55,000: 0

\$55,001 - \$60,000: 0

\$60,001 - \$65,000: 0

\$65,001 - \$70,000: 0

\$70,001 - \$75,000: 0

\$75,001 - \$80,000: 0

\$80,001 - \$85,000: 0

\$85,001 - \$90,000: 0

\$90,001 - \$95,000: 0

\$95,001 - \$100,000: 0

Over \$100,000: 0

1. Report Year: 2018

2 Institution Code: 47210945

3 Institution Name: Park University

4. Name of Program on r



\$0-\$5,000: 0

\$5,001 - \$10,000: 0

\$10,001 - \$15,000: 0

\$15,001 - \$20,000: 0

\$20,001 - \$25,000.® dĐ €

\$25,001 - \$3\$5,00

9. The percentage of enrolled students in the reporting year receiving federal student loans to pay for this program: $$ N/A $$
10. The percentage of graduates in the reporting year who took out federal student loans to pay for this program: $$ N/A $$
11. Number of Students Who Began the Program: 0
12 Number of Students Available for Graduation: 0
13. Number of On-time Graduates: 0
14. Completion Rate: N/A
15. 150% Completion Rate: 0
16. Is the above data taken from the Integrated Postsecondary Education Data System (IPEDS) of the United States Department of Education?: Yes
17. Graduates Available for Employment: 0
18. Graduates Employed in the Field: 0
19. Placement Rate: N/A
Graduates employed in the field:
20a. 20to 29 hours per week : 0
20b. at least 30hours per week: 0
Indicate the number of graduates employed:
21a. In a single position in the field of study: 0
21b. In concurrent aggregated positions in the field of study (2 or more positions at the same time) : θ
21c. Freelance/self-employed: 0
21d. By the institution or an employer owned by the institution, or an employer who shares ownership with the institution: 0
22 Does this educational program lead to an occupation that requires State licensing?: No
22a. Do graduates have the option or requirement for more than one type of licensing State exam?: $\mbox{N/A}$
Name of Option/Requirement (1): N/A
Name of Option/Requirement (2): N/A
Name of Option/Requirement (3): N/A
Name of Option/Requirement (4): N/A
23. Name of the State licensing entity that licenses this field: N/A

24. Name of State Exam: N/A
25. Number of Graduates Taking State Exam: N/A
26. Number Who Passed the State Exam: N/A
27. Number Who Failed the State Exam: 0
28. Passage Rate: N/A
29. Is this data from the State licensing agency that administered the exam?: 0
29a. Name of Agency: N/A
30. If the response to #29 was "No" provide a description of the process used for Attempting to Contact Students: N/A
31. Name of the State licensing entity that licenses this field: N/A
32 Name of State Exam: N/A
33. Number of Graduates Taking State Exam: N/A
34. Number Who Passed the State Exam: N/A
35. Number Who Failed the State Exam: 0
36. Passage Rate: N/A
37. Is this data from the State licensing agency that administered the State exam?: 0
37a. Name of Agency: N/A
38. If the response to #37 was "No" provide a description of the process used for Attempting to Contact Students: N/A
39. Graduates Available for Employment: 0
40. Graduates Employed in the Field: 0
41. Graduates Employed in the Field Reported receiving the following Salary or Wage: For graduates employed in the field, indicate their salaries/earnings below. If there are none in any specific range, indicate "Q":
\$0-\$5,000 : 0
\$5,001 - \$10,000 : 0
\$10,001 - \$15,000 : 0
\$15,001 - \$20,000 : 0
\$20,001 - \$25,000 : 0
\$25,001 - \$30,000 : 0
\$30,001 - \$35,000 : 0

\$35,001 - \$40,000: 0

\$40,001 - \$45,000: 0

\$45,001 - \$50,000:099

\$50,001 - \$55,000: 0

\$55,001 - \$60,000: 0

\$65,000: 0

\$65,001 - \$70,000: 0

\$70,001 - \$75,000: 0

\$75,001 - \$80,000: 0

\$80,001 - \$85,000: 0

\$85,001 - \$90,000: **(**0) 0

\$90,001 - \$95,000: 0

\$95,001 - \$100,000: 0

Over \$100,000

\$65,001 - \$70,000: 0

\$70,001 - \$75,000: 0

\$75,001 - \$80,000: 0

\$80,001 - \$85,000: 0

\$85,001 - \$90,000: 0

\$90,001 - \$95,000: 0

\$95,001 - \$100,000: 0

Over \$100,000: 0

1. Report Year: 2018

2 Institution Code: 47210945

3 Institution Name: Park University

4. Name of Program: Management/Accounting

5. Degree/Program Level: Bachelor

6. Degree/Program Title: Bachelor of Science

7. Number of Degrees or Diplomas Awarded: 0

8. Total Charges for this Program: 0.00

9. The percentage of enrolled students in the reporting year receiving federal student loans to pay for this program: N/A

10. The percentage of graduates in the reporting year who took out federal student loans to pay for this program: N/A

11. Number of Students Who Began the Program: 0

12 Number of Students Available for Graduation: 0

13. Number of On-time Graduates: 0

14. Completion Rate: N/A

15. 150% Completion Rate: 0

16. Is the above data taken from the Integrated Postsecondary Education Data System (IPEDS) of the United States Department of Education?: Yes

17. Graduates Available for Employment: 0

18. Graduates Employed in the Field: 0

19. Placement Rate: N/A



1.**1a. Report Year**: 2018

2 Institution Code: 47210945

3 Institution Name: Park University

4. Name of Program: Mahnagement/Computer Information Syepu

40. Graduates Employed in the Field:		

5. Degree/Program Level: Bachelor

6 Degree/Program Title: Bachelor of Science

7. Nu

\$15,001 - \$20,000: 0

\$20,001 - \$25,000: 0

\$25,001 - \$30,000: 0

\$30,001 - \$35,000: 0

\$35,001 - \$40,000: 0

\$40,001 - \$45,000: 0

\$45,001 - \$50,000: 0

\$50,001 - \$55,000: 0

\$55,001 - \$60,000: 0

\$60,001 - \$65,000: 0

\$65,001 - \$70,000: 0

\$70,001 - \$75,000: 0

\$75,001 - \$80,000: 0

\$80,001 - \$85,000: 0

\$85,001 - \$90,000: 0

\$90,001 - \$95,000: 0

\$95,001 - \$100,000: 0

Over \$100,000: 0

1. Report Year: 2018

2 Institution Code: 47210945

3 Institution Name: Park University

4. Name of Program: Management/Health Care

5. Degree/Program Level: Bachelor

6. Degree/Program Title: Bachelor of Science

7. Number of Degrees or Diplomas Awarded: 0

8 Total Charges for this Program: 000

9. The percentage of enrolled students in the reporting year receiving federal student loans to pay for this program: N/A

\$40,001 - \$45,000: 0

\$45,001 - \$50,000: 0

\$50,001 - \$55,000: 0

\$55,001 - \$60,000: 0

\$60,001 - \$65,000: 0

\$65,001 - \$70,000: 0

\$70,001 - \$75,000: 0

\$75,001 - \$80,000: 0

\$80,001 - \$85,000: 0

\$85,001 - \$90,000: 0

\$90,001 - \$95,000: 0

\$95,001 - \$100,000: 0

Over \$100,000: 0

1. Report Year: 2018

2 Institution Code: 47210945

3 Institution Name: Park University

4. Name of Program: Management/Human Resources

5. Degree/Program Level: Bachelor

6 Degree/Program Title: Bachelor of Science

7. Number of Degrees or Diplomas Awarded: 0

8. Total Charges for this Program A SACRODES ber of DeRentsir EVEP mathe or Old s

9. The percentage of enrolled students in the reporting year receiving federal student loans to he

15. 150% Completion Rate: 0

16. Is the above data taken from the Integrated Postsecondary Education Data System (IPEDS) of the United States Department of Education?: Yes

17. Graduates Available for Employment: 0

18 Graduates Employed in the Field: 0

19. Placement Rate: N/A

Graduates employed in the field:

20a. g/d

30. If the response to #29 was "No" provide a description of the prococ

\$70,001 - \$75,000: 0

\$75,001 - \$80,000: 0

\$80,001 - \$85,000: 0

\$85,001 - \$90,000: 0

\$90,001 - \$95,000: 0

\$95,001 - \$100,000: 0

Over \$100,000: 0

1. Report Year: 2018

2 Institution Code: 47210945

3 Institution Name: Park University

4. Name of Program: Management/Logistics

5. Degree/Program Level: Bachelor

6 Degree/Program Title: Bachelor of Science

7. Number of Degrees or Diplomas Awarded: 0

8 Total Charges for this Program

20a. 20to 29 hours per week: 0 **20b.** at least **30hours** per week: 0 Indicate the number of graduates employed: 21a. In a single position in the field of study: 0 21b. In concurrent aggregated positions in the field of study (2 or more positions at the same time): 0 **21c.** Freelance/self-employed: 0 21d. By the institution or an employer owned by the institution, or an employer who shares ownership with the institution: 0 22 Does this educational program lead to an occupation that requires State licensing?: No 22a. Do graduates have the option or requirement for more than one type of licensing State exam?: N/A Name of Option/Requirement (1): N/A Name of Option/Requirement (2): N/A Name of Option/Requirement (3): N/A Name of Option/Requirement (4): N/A 23. Name of the State licensing entity that licenses this field: N/A 24. Name of State Exam: N/A 25. Number of Graduates Taking State Exam: N/A 26. Number Who Passed the State Exam: N/A 27. Number Who Failed the State Exam: 0 28. Passage Rate: N/A 29. Is this data from the State licensing agency that administered the exam?: 0 29a. Name of Agency: N/A 30. If the response to #29 was "No" provide a description of the process used for Attempting to Contact Students: N/A 31. Name of the State licensing entity that licenses this field: N/A 32 Name of State Exam: N/A 33. Number of Graduates Taking State Exam: N/A

34. Number Who Passed the State Exam: N/A

35. Number Who Failed the State Exam: 0

36. Passage Rate: N/A

37. Is this data from the State licensing agency that administered the State exam?: 0

37a. Name of Agency: N/A

38. If the response to #37 was "No" provide a description of the process used for Attempting to

Contact Students: N/A

39. Graduates Available for Employment: 0

40. Graduates Employed in the Field: 0

41. Graduates Employed in the Field Reported receiving the following Salary or Wage: For graduates employed in the field, indicate their salaries/earnings below. If there are none in any specific range, indicate "Q":

\$0-\$5,000: 0

\$5,001 - \$10,000: 0

\$10,001 - \$15,000: 0

\$15,001 - \$20,000: 0

\$20,001 - \$25,000: 0

\$25,001 - \$30,000: 0

\$30,001 - \$35,000:reO

\$**2**5,001 - \$40; 3

1. Report Year: 2018

2 Institution Code: 47210945

3 Institution Name: Park University

4. Name of Program: Organizational Communication

5. Degree/Program Level: Bachelor

6 Degree/Program Title: Bachelor of Arts

7. Number of Degrees or Diplomas Awarded: 0

8 Total Charges for this Program: r0.00

9. The percentage of enrolled students in the reporting year receiving federal student loans to pay for this program $\stackrel{a}{\longrightarrow} N/A$

10. The percentage of graduates in the reporting year who took out federal student loans to pay for this program: N/A

11. Number of Students Wfota

21d. By the institution or an employer owned by the institution, or an employer who shares ownership with the institution: $\,0\,$

22 Does this educational program lead to an occupation that requires State licensing?: No

22a. Do graduates have the option or requirement for more than one type of licensing State exam?: N/A

Name of Option/Requirement (1): N/A

Name of Option/Requirement (2): N/A

Name of Option/Requirement (3): N/A

Name of Option/Requirement (4): N/A

23. Name of the State licensing entity that licenses this field: N/A

24. Name of Stata Exam

26 Number of Graduates Taking State ExamngN/A

26 Number Who Passed the State Exam: N/A

27. Number Who Failed the State Exam: 0 he e Graduateshe State Ecensing ag

28 A State: N/A

29. Is this data from the State licensing agency that administered the exam?: 0

plmeoflmeofli#rtt

29a. Name of Agency: N/A

30. I MarNet response to #29 was "No" provide a description of the prensivity

6 Degree/Program Title: Bachelor of Arts

7. Number of Degrees or Diplomas Awarded: 0

8 Total Charges for this Program: 0.00

9. The percentage of enrolled students in the reporting year receiving federal student log

27. Number Who Failed the State Exam: 0
28. Passage Rate: N/A
29. Is this data from the State licensing agency that administered the exam?: 0
29a. Name of Agency: N/A
30. If the response to #29was "No" provide a description of the process used for Attempting to Contact Students: N/A
31. Name of the State licensing entity that licenses this field: N/A
32 Name of State Exam: N/A
33. Number of Graduates Taking State Exam: N/A
34. Number Who Passed the State Exam: N/A
35. Number Who Failed the State Exam: 0
36. Passage Rate: N/A
37. Is this data from the State licensing agency that administered the State exam?: 0
37a. Name of Agency: N/A
38. If the response to #37 was "No" provide a description of the process used for Attempting to Contact Students: N/A
39. Graduates Available for Employment: 0
40. Graduates Employed in the Field: 0
41. Graduates Employed in the Field Reported receiving the following Salary or Wage: For graduates employed in the field, indicate their salaries/earnings below. If there are none in any specific range, indicate "0":
\$0-\$5,000 : 0
\$5,001 - \$10,000 : 0
\$10,001 - \$15,000 : 0
\$15,001 - \$20,000 : 0
\$20,001 - \$25,000 : 0
\$25,001 - \$30,000 : 0
\$30,001 - \$35,000 : 0
\$35,001 - \$40,000 : 0
\$40,001 - \$45,000 : 0
\$45,001 - \$50,000 : 0

\$50,001 - \$55,000: 0

\$55,001 - \$60,000: 0

\$60,001 - \$65,000: 0

\$65,001 - \$70,000: 0

\$70,000\$

17. Graduates Available for Employment: 0
18. Graduates Employed in the Field: 0
19. Placement Rate: N/A
Graduates employed in the field:
20a. 20to 29 hours per week : 0
20b. at least 30hours per week: 0
Indicate the number of graduates employed:
21a. In a single position in the field of study: 0
21b. In concurrent aggregated positions in the field of study (2 or more positions at the same time) θ
21c. Freelance/self-employed: 0
21d. By the institution or an employer owned by the institution, or an employer who shares ownership with the institution : 0
22 Does this educational program lead to an occupation that requires State licensing?: No
22a. Do graduates have the option or requirement for more than one type of licensing State exam? : $\mbox{N/A}$
Name of Option/Requirement (1): N/A
Name of Option/Requirement (2): N/A
Name of Option/Requirement (3): N/A
Name of Option/Requirement (4): N/A
23. Name of the State licensing entity that licenses this field: N/A
24. Name of State Exam: N/A
25. Number of Graduates Taking State Exam: N/A
26. Number Who Passed the State Exam: N/A
27. Number Who Failed the State Exam: 0
28. Passage Rate: N/A
29. Is this data from the State licensing agency that administered the exam?: 0
29a. Name of Agency: N/A
30. If the response to #29 was "No" provide a description of the process used for Attempting to Contact Students: N/A
31. Name of the State licensing entity that licenses this field: N/A

\$85,001 - \$90,000: 0

\$90,001 - \$95,000: 0

\$95,001 - \$100,000: 0

Over \$100,000: 0

1. Report Year: 2018

2 Institution Code: 47210945

3 Institution Name: Park University

4. Name of Program: Public Administration: Public Administration/Fire Services Management

5. Degree/Program Level: Bachelor

6. Degree/Program Title: Bachelor of Science

7. Number of Degrees or Diplomas Awarded: 0

8 Total Charges for this Program: 0.00

9. The percentage of enrolled students in the reporting year receiving federal student loans to pay for this program: N/A

10. The percentage of graduates in the reporting year who took out federal student loans to pay for this program: N/A

11. Number of Students Who Began the Program: 0

12 Number of Students Available for Graduation: 0

13. Number of On-time Graduates: 0

14. Completion Rate: N/A

15. 150% Completion Rate: 0

16. Is the above data taken from the Integrated Postsecondary Education Data System (IPEDS) of the United States Department of Education?: Yes

17. Graduates Available for Employment: 0

18. Graduates Employed in the Field: 0

19. Placement Rate: N/A

Graduates employed in the field:

20a. 20to 29hours per week: 0

20b. at least **30hours per week**: 0

Indicate the number of graduates employed:

38. If the response to #37 was "No" provide a description of the process used for Attempting to Contact Students: N/A

39. Graduates Available for Employment: 0

40. Graduates Employed in the Field: 0

41. Graduates Employed in the Field Reported receiving the following Salary or Wage: For graduates employed in the field, indicate their salaries/earnings below. If there are none in any specific range, indicate "Q":

\$0-\$5,000: 0

\$5,001 - \$10,000! O

\$10,001 - \$15,000:

3 Institution Name: Park University

4. Name of Program: Public Administration: Public Administration/Homeland Security

5. Degree/Program Level : Bachelor

6 Degree/Program Title: Bachelor of Science

7. Number of Degrees oe

22a. Do graduates have the option or requirement for more than one type of licensing State exam? : $\mbox{N/A}$

Name of Option/Requirement (1): N/A

Name of Option/Requirement (2): N/A

Name of Option/Requirement (3): N/A

Name of Option/Requirement (4): N/A

23. Name of the State licensing entity that licenses this field: N/A

24. Name of State Exam: N/A

25. Number of Graduates Taking State Exam: N/A

26. Number Who Passed the State Exam: N/A

27. Number Who Failed the Stathe Stat

9. The percentage of enrolled students in the reporting year receiving federal student loans to pay for this program: N/A

1) The control of the

18.5 Number of Students Who Began the Program: 0 **0**

12 Number of Students Available for Graduation: 0

13. Number of On-time Graduates: Olle Bill Graduati (Ra Ps/10)

14. Completion Rate: N/A

15. 150% Completion Rate Figure 1860 e

16. Is the above data taken from the Integrated Postsecondary Education Data System (IPEDS) of the United States Departe

24. Name of State Exam: N/A

25. Number of Graduates Taking State Exam: N/A

26. Number Who Passed the State Exam: N/A

27. Number Who Failed the State Exam: 0

28. Passage Rate: N/A

29. Is this data from the State licensing agency that administered the exam?: 0

29a. Name of Agency: N/A

30. If the response to #29 was "No" provide a description of the process used for Attempting to

Contact Students: N/A

31. Name of the State licensing entity that licenses this field: N/A

32 Name of State Exam: N/A

33. Number of Graduates Taking State Exam: N/A

34. Number Who Passed the State Exam: N/A

35. Number Who Failed the State Exam: 0

36. Passage Rate: N/A

37. Is this data from the State licensing agency that administered the State exam?: 0

37a. Name of Agency: N/A

38. If the response to #37 was "No" provide a description of the process used for Attempting to

Contact Students: N/A

39. Graduates Available for Employment: 0

40. Gdaduates Employed in Ua. Na pl

14. Completion Rate: 0.00

15. 150% Completion Rate: N/A

16. Is the above data taken from the Integrated Postsecondary Education Data System (IPEDS) of the

United States Department of Education?: Yes

17. Graduates Available for Employment: 1

18. Graduates Employed in the Field: 0

19. Placement Rate: 0.00

Graduates employed in the field:

20a. 20to 29 hours per week: 0

20b. at least 30hours per week: 0

Indicate the number of graduates employed:

21a. In a single position in the field o

28/k3Name of Agency: N/A a Nam

Contact Students: N/A

31. Name of the State licensing entity that licenses this field: N/A

32. Name of State Exam: N/A

33. Number of Graduates Taking State Exam: N/A

34. Number Who Passed the State Exam 1: tN/A

35. Number Who Failed the State Exam: The Name of the State Exam:

36. Passage Rate: N/A

37. Isthisdata fe

35. Number Who Failed the State Exam: 0

36 P

Over \$100,000: 0

1. Report Year: 2018

2 Institution Code: 47210945

3 Institution Name: Park University

4. Name of Program: Social Psychology

5. Degree/Program Level: Bachelor

6. Degree/Program Title: Bachelor of Science

7. Number of Degrees or Diplomas Awarded: 0

8. Total Charges for this Program: 0.00

9. The percentage of enrolled students in the reporting year receiving federal student loans to pay for this program: N/A

10. The percentage of graduates in the reporting year who took out federal student loans to pay for this program: N/A

11. Number of Students Who Began the Program: 0

12 Number of Students Available for Graduation: 0

13. Number of On-time Graduates: 0

14. Completion Rate: N/A

15. 150% Completion Rate: 0

16. Is the above data taken from the Integrated Postsecondary Education Data System (IPEDS) of the United States Department of Education?: Yes

17. Graduates Available for Employment: 0

18. Graduates Employed in the Field: 0

19. Placement Rate: N/A

Graduates employed in the field:

20a. 20to 29 hours per week: 0

20b. at least 30hours per week: 0

Indicate the number of graduates employed:

21a. In a single position in the field of study: 0

21b. In concurrent aggregated positions in the field of study (2 or more positions at the same time):

21c. Freelance/self-employed: 0

21d. By the institution or an employer owned by the institution, or an employer who shares ownership with the institution: 0

22 Does this educational program lead to an occupation that requires State licensing?: No

22a. Do graduates have the option or requirement for more than one type of licensing State exam?:

Name of Option/Requirement (1): N/A

Name of Option/Requirement (2): N/A

Name of Option/Requirement (3): N/A

Name of Option/Requirement (4): N/A

23. Name of the State licensing entity that licenses this field: N/A

24. Name of State Exam: N/A

25. Number of Graduates Taking State Exam: N/A

26. Number Who Passed the State Exam: N/A


27. Number Who Failed the State Exam: 0

28. Passage Rate: N/A

29. Is this data from the State licensing agency that administered the exam?: 0

29a. Name of Agency: N/A

30. If the response to #29 was "No" provide a description of the pre



5. Degree/Program Level: Bachelor
6 Degree/Program Title: Bachelor of Arts
7. Number of Degrees or Diplomas Awarded: 0
8. Total Charges for this Program: 0.00
9. The percentage of enrolled students in the reporting year receiving federal student loans to pay for this program: N/A
10. The percentage of graduates in the reporting year who took out federal student loans to pay for this program: $N\!/\!A$
11. Number of Students Who Began the Program: 0
12 Number of Students Available for Graduation: 0
13. Number of On-time Graduates: 0
14. Completion Rate: N/A
15. 150% Completion Rate: 0
16. Is the above data taken from the Integrated Postsecondary Education Data System (IPEDS) of the United States Department of Education?: Yes
17. Graduates Available for Employment: 0
18. Graduates Employed in the Field: 0
19. Placement Rate: N/A
Graduates employed in the field:
20a. 20 to 29 hours per week : 0
20b. at least 30hours per week: 0
Indicate the number of graduates employed:
21a. In a single position in the field of study: 0
21b. In concurrent aggregated positions in the field of study (2 or more positions at the same time) : 0
21c. Freelance/self-employed: 0
21d. By the institution or an employer owned by the institution, or an employer who shares ownership with the institution : 0
22 Does this educational program lead to an occupation that requires State licensing?: No
22a. Do graduates have the option or requirement for more than one type of licensing State exam?: $\mbox{N/A}$
Name of Option/Requirement (1): N/A

Name of Option/Requirement (2): N/A

Name of Option/Requirement (3): N/A

Name of Option/Requirement (4): N/A

23. Name of the State licensing entity that licenses this field: N/A

24. Name of State Examerical to tiont from the state in t

25. Number of Graduates Taking State Exam: N/A

26. Number Who Passed the State Exam: N/A

27. Number Who Failed the State Exam: 0

28. Passage Rate: N/A

29. Is this data from the State licensing agency that administered the eNs hat admin.

\$15,001 - \$20,000: 0

\$20,001 - \$25,000: 0

\$25,001 - \$30,000: 0

\$30,001 - \$35,000: 0

\$35,001 - \$40,000: 0

\$40,001 - \$45,000: 0

\$45,001 - \$50,000: 0

\$50,001 - \$55,000: 0

\$55,001 - \$60,000: 0

\$60,001 - \$65,000: 0

\$65,001 - \$70,000: 0

\$70,001 - \$75,000: 0

\$75,001 - \$80,000: 0

\$80,001 - \$85,000: 0

\$85,001 - \$90,000: 0

\$90,001 - \$95,000: 0

\$95,001 - \$100,000: 0

Over \$100,000: 0

1. Report Year: 2018

2 Institution Code: 47210945

3 Institution Name: Park University

4. Name of Program: Terrorism and Homeland Security

5. Degree/Program Level : Diploma/Certificate

6 Degree/Program Title: Diploma/Certificate

7. Number of Degrees or Diplomas Awarded: 0

8 Total Charges for this Program: 000

9. The percentage of enrolled students in the reporting year receiving federal student loans to pay for this program: N/A

25. Number of Graduates Taking State Exam: N/A

26. Number Who Passed the State Exam: N/A

27. Number Who Failed the State Exam: 0

28. Passage Rate: N/A

29. Is this data from the State licensing agency that administered the exam?: 0

29a. Name of Agency: N/A

30. If the response to #29 was "No" provide a description of the process used for Attempting to

Contact Students: N/A

31. Name of the State licensing entity that licenses this field: N/A

32 Name of State Exam: N/A

33. Number of Graduates Taking State Exam: N/A

34. Number Who Passed the State Exam: N/A

35. Number Who Failed the State Exam: 0

36. Passage Rate): NAmpting e a descriste NhaD ~Q D

37. Is this data from the State licensing agency that administered the State exam?: 0

37a. Name of Agency: N/A

MBrif the response to #37 was "No" provide a description of the process used for Attempting to

10. Zip Code: 92311

1. Report Year: 2018

2 Institution Code: 47210945

4. Institution Name: Park University

5. Total number of students at this branch location?: 158

6 Name of Programs oŠered at this branch location?: Associate of Science in Criminal Justice Administration, Associate of Science in Management, Associate of Science in Social Psychology, Bachelor of Public Administration: Public Administration: Public Administration: Public Administration/Criminal Justice, Bachelor of Public Administration: Public Administration/Criminal Justice, Bachelor of Science in Criminal Justice Administration/Corrections, Bachelor of Science in Criminal Justice Administration/LawEnforcement, Bachelor of Science in Criminal Justice Administration/Security, Bachelor of Science in Education: Education Studies/Early Childhood Teaching Young Children, Bachelor of Science in Interdisciplinary Studies, Bachelor of Science in Management, Bachelor of Science in Management/Accounting, Bachelor of Science in Management/Health Care, Bachelor of Science in Human Resources, Bachelor of Science in Management/Logistics, Bachelor of Science in Management/Varketing, Bachelor of Science in Social Psychology, Bachelor of Public Administration: Public Administration: Public Administration: Public Service, Certificate in Terrorism and Homeland Security

7. Street Address (physical location): Commander National Training Center

8 City: Fort Irwin

9. State: CA

10. Zip Code: 92310

1. Report Year: 2018

2 Institution Code: 47210945

4. Institution Name: Park University

5. Total number of students at this branch location?: 52

6 Name of Programs o Sered at this branch location?: Bachelor of Public Administration: Public Administration/Business Relations, Bachelor of Public Administration: Public Administration: Public Administration/Homeland Security, Bachelor of Science in Criminal Justice Administration/Corrections, Bachelor of Science in Criminal Justice Administration/Law Enforcement, Bachelor of Science in Criminal Justice Administration/Security, Bachelor of Science in Education: Education Studies/Early Childhood Teaching Young

Management/Computer Information Systems,	

10. Zip Code: 92055

Satellite Data:

No Satellite Data was inputted by this Institution.

Back to Top Conditions of Use

Privacy Policy Accessibility

Contact Us Web Accessibility Certification

Copyright $^{\scriptsize @}$ 2021 State of California